



INVESTOR PRESENTATION Q4 2024

Junghun Lee President and CEO | Shiro Uemura CFO

February 13th, 2025 NEXON Co., Ltd.

Table of Contents

- Summary
- Q4 2024 Results
- FY 2024 Results
- Q1 2025 Outlook
- Pipeline
- Shareholder Return
- Appendix



Summary

• FY24 Highlights

- Delivered record-breaking revenue of ¥446.2 billion, up 5% Y/Y driven by the strong launch of Dungeon&Fighter Mobile in China and the global launch of The First Descendant
- Operating income was ¥124.2 billion, down 8% Y/Y reflecting our ongoing investments in our IP portfolio to drive growth over the next few years

• FY25 will be focused on investing in and strengthening our top franchises

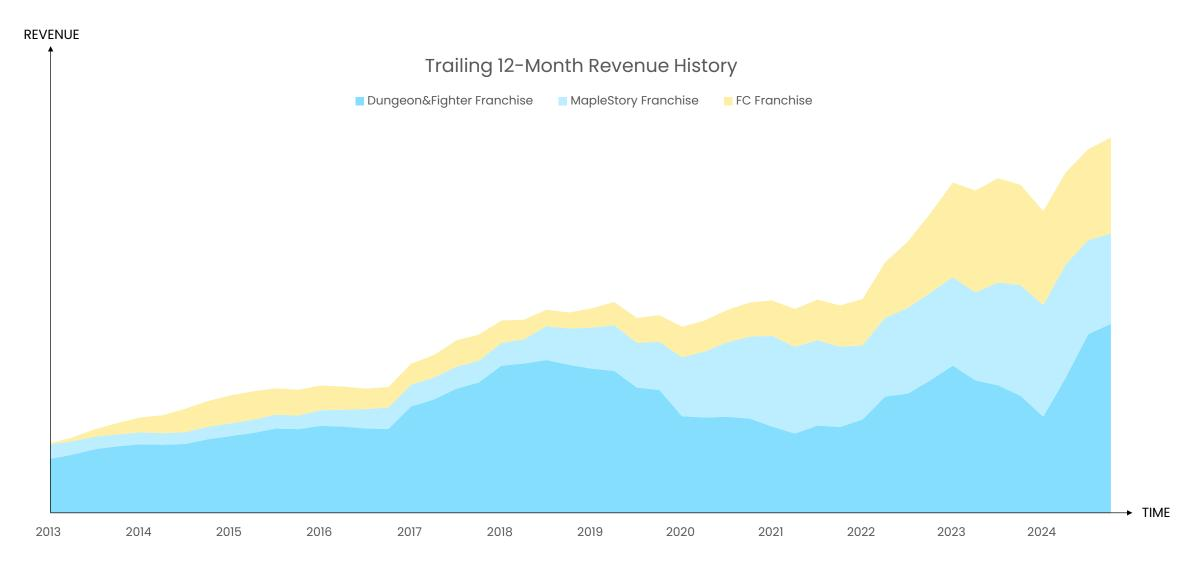
- Dungeon&Fighter: reached a co-development agreement with Tencent, which along with Nexon's Neople Studio, will
 increase production capability with greater hyperlocalization and new experiences to attract a broad spectrum of
 players in China for PC and mobile
- **MapleStory**: December Winter update delivered solid improvements in Korea; hope to maintain a favorable trend in 2025
- FC: anticipating stable operations in 2025 despite a lack of major professional soccer events ahead of the World Cup in 2026
- Investment in talent for IP expansion towards our growth target is expected to weigh on our near-term profitability

Shareholder Return

- **FY24**: Increased dividend payout to ¥22.5 yen per share from ¥10; executed a share buyback of ¥51.4 billion
- FY25: BoD approved a share buyback policy of ¥100 billion over one year with the immediate execution of a ¥50 billion buyback from February 14 to June 30; committed to maintaining a semi-annual dividend of ¥15 per share or ¥30 on an annual basis

Continued Vertical Growth

Three Largest Franchises Grew 10% from ¥300.7 Billion in 2023 to ¥330.7 Billion in 2024



Dungeon&Fighter Franchise

Focus on Investing in and Strengthening Franchise in 2025; Signed a Co-development Agreement with Tencent to Promote Hyperlocalization



Dungeon&Fighter Mobile

- Two opportunities for growth:
 1) Adding more diversified and hyperlocalized content
 2) Offering new experiences to fulfill evolving trends to attract a broader range of players in China
- Co-development agreement with Tencent will increase our production capability with greater hyperlocalization and new experiences to attract a broad spectrum of players in China

Dungeon&Fighter (PC)

- Following the New Year update in Ql, daily active users returning close to the levels seen last year
- Further recovery expected to follow with the steady supply of new content planned for the year
- Like the mobile version, co-development agreement with Tencent will help increase production capability which enables us to introduce more content, more frequently

The First Berserker: Khazan

- Scheduled for release for PC and console on March 28
- Strategic first step in a series of vertical extensions of Dungeon&Fighter IP to introduce it to a global audiences
- To be followed by two additional DNF games by 2027: Project OVERKILL and Dungeon&Fighter. ARAD

MapleStory Franchise

Recent Success on PC Is Gaining Momentum for Rebound in Korea



Korea MapleStory

- The large Winter update in December delivered a strong improvement in player numbers and satisfaction (NPS up six points Q/Q), which drove Q4 sales above expectations
- Expect QI sales to increase by more than 30% Y/Y Recognizing this is an early stage of a turnaround, we hope to maintain a favorable trend



Global MapleStory


- The continued growth in global markets offers a positive reflection on our hyperlocalization strategy
- Grew 24% Y/Y in 2024 driven by hyperlocalization, now representing 35% of the franchise revenue in 2024



MapleStory Worlds

- Delivering better-than-expected results driven by well-received content.
- This bodes well for a regional expansion into Europe which began in January, and Southeast Asia, which is scheduled for this year.

Other Major Franchises



FC Franchise

- Recorded its second-highest full year revenue in 2024
- Overall, the franchise is in good shape, and we anticipate stable operations throughout 2025 despite a lack of major professional soccer events ahead of the next World Cup in 2026



Mabinogi Franchise

- Mabinogi grew Y/Y steadily for seven years
- MABINOGI MOBILE, scheduled on March 27, will fuel franchise growth in 2025
- Making progress in Vindictus: Defying Fate, a Mabinogi franchise extension in development for the PC and consoles
- Mabinogi Eternity, an upgrade to the original PC experience on the Unreal Engine 5, will offer greater graphic fidelity and a larger-scale content with more freedom



Shooters

- The First Descendant: Season 2 update in December has made progress in improving retention; plan to introduce the second episode of Season 2 in March to further enhance user retention
- **THE FINALS:** Expecting a revenue decline in Q1 due to a tough Y/Y comparison to Q1 2024, which followed a late-December launch

Powerful Pipeline of New Games in Development

Seven New Games, Each with Potential to Generate an Additional ¥10 Billion in Annual Revenue



Q4 2024 Results

Q4 2024 Highlights

Lower-Than-Expected Revenues Due to FC Franchise And The First Descendant While Outperformance in Korea MapleStory

Revenues

- Below the outlook. Outperformance in Korea MapleStory and MapleStory Worlds were offset by shortfalls primarily in FC franchise and The First Descendant
- Y/Y, contributions from *Dungeon*&Fighter Mobile and The First Descendant were offset by decreases in Dungeon&Fighter (PC), MapleStory, THE FINALS, and Wars of Prasia

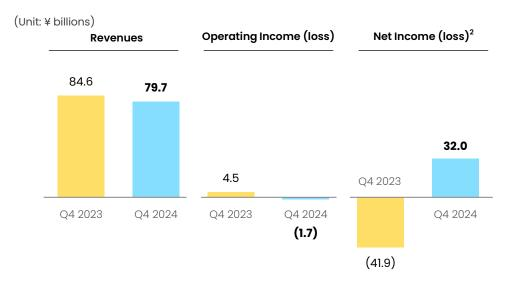
Operating Income

- · Slightly below the outlook mostly due to revenue miss
- Royalty expenses, Platform fees, HR costs¹ were lower than expected
- Recorded an impairment loss of ¥7.0 billion primarily related to the termination of one of our publishing projects; excluding this one-off loss, Q4 operating income was ¥5.3 billion

Net Income²

- Exceeded outlook due to ¥31.7 billion FX gain on U.S. dollar-denominated cash deposits
- In Q4 2023, we recorded an impairment loss of ¥44.4 billion on the AGBO investment

ata)					
Q4 2023	Q4 2024 Outlook		Q4 2024	YoY %	
¥84,577	¥83,811 ~	¥94,719	¥79,726	(6%)	
59,804	51,825 ~	57,236	49,553	(17%)	
24,773	31,986 ~	37,483	30,173	22%	
4,546	(1,343) ~	7,167	(1,729)	na	
(41,887)	469 ~	6,145	32,029	na	
(49.47)	0.57 ~	7.41	38.71		
11.22	11.02	11.02	10.93	(3%)	
20.59	21.19	21.19	21.24	3%	
147.89	149.69	149.69	152.44	3%	
	Q4 2023 ¥84,577 59,804 24,773 4,546 (41,887) (49.47) 11.22 20.59	Q4 2023 Q4 2024 00 ¥84,577 ¥83,811 ~ 59,804 51,825 ~ 24,773 31,986 ~ 4,546 (1,343) ~ (41,887) 469 ~ (49.47) 0.57 ~ 11.22 11.02 20.59 21.19	Q4 2023 Q4 2024 Outlook ¥84,577 ¥83,811 ~ ¥94,719 59,804 51,825 ~ 57,236 24,773 31,986 ~ 37,483 4,546 (1,343) ~ 7,167 (41,887) 469 ~ 6,145 11.22 11.02 11.02 20.59 21.19 21.19	Q4 2023 Q4 2024 Outlook Q4 2024 ¥84,577 ¥83,811 ~ ¥94,719 ¥79,726 59,804 51,825 ~ 57,236 49,553 24,773 31,986 ~ 37,483 30,173 4,546 (1,343) ~ 7,167 (1,729) (41,887) 469 ~ 6,145 32,029 (49.47) 0.57 ~ 7.41 38.71 11.22 11.02 11.02 10.93 20.59 21.19 21.19 21.24	



(U

1 HR costs includes HR cost (COGS), HR cost (SG&A) and R&D (SG&A).

2 Net income (loss) refers to net income (loss) attributable to owners of the parent.

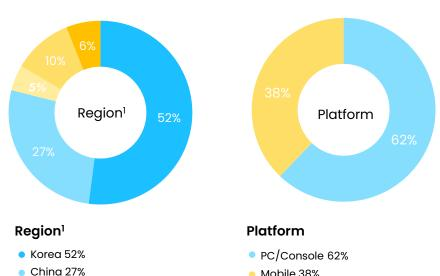
Q4 2024 Revenue Breakdown

Q4 2024 Financial Results

(Unit: ¥ millions)

	Q4	2024	YoY % C	change
Q4 2023	As- Reported	Constant Currency ³	As- Reported	Constant Currency ³
¥52,462	¥41,504	¥42,545	(21%)	(19%)
15,133	21,438	21,862	42%	44% 27% 3% (17%)
2,879 8,162 5,941 84,577	3,594 8,371 4,819 79,726	3,649	25%	
		8,401	3%	
		4,911	(19%)	
		81,368	(6%)	(4%)
59,804	49,553	50,425	(17%)	(16%)
24,773	30,173	30,943	22%	25%
84,577	79,726	81,368	(6%)	(4%)
11.22	10.93	11.22	(3%)	
20.59	21.24	20.59	3%	
147.89	152.44	147.89	3%	
	¥52,462 15,133 2,879 8,162 5,941 84,577 59,804 24,773 84,577 <i>11.22</i> 20.59	Q4 2023 As- Reported ¥52,462 ¥41,504 15,133 21,438 2,879 3,594 8,162 8,371 5,941 4,819 84,577 79,726 59,804 49,553 24,773 30,173 84,577 79,726 11.22 10.93 20.59 21.24	Q4 2023 Reported Currency ³ ¥52,462 ¥41,504 ¥42,545 15,133 21,438 21,862 2,879 3,594 3,649 8,162 8,371 8,401 5,941 4,819 4,911 84,577 79,726 81,368 59,804 49,553 50,425 24,773 30,173 30,943 84,577 79,726 81,368 11.22 10.93 11.22 20.59 21.24 20.59	$\begin{array}{c c c c c c c c c c c c c c c c c c c $

Q4 2024 Revenue Breakdown



Mobile 38%

1 Based on regions where the revenue originates; not a representation of revenues according to Nexon entities.

2 "Rest of World" includes other Asian countries as well as Central and South American countries.

3 Constant currency is a non-GAAP measure used to show performance unaffected by fluctuations in foreign currency exchange rates. Constant-currency basis amounts are calculated using the average foreign currency exchange rates for the comparable period in the prior year and applied to the current period. As an example, we calculate royalty revenues from China Dungeon&Fighter by applying the same CNY/USD, USD/KRW and KRW/JPY exchange rates from last year's same fiscal quarter.

Japan 5%

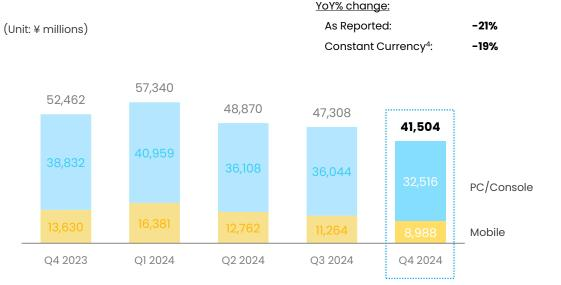
• Rest of World² 6%

• North America & Europe 10%

Q4 2024 Korea – Highlights

Below Outlook Primarily Due to FC Franchise

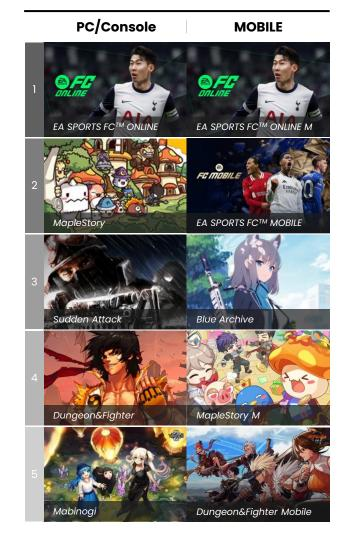
- PC/Console revenues down 16% Y/Y
 - Y/Y decrease primarily due to MapleStory and Wars of Prasia
 - *MapleStory*: Exceeded the outlook driven by the large Winter update in December which delivered a strong improvement in player numbers and satisfaction. Net Promoter Score² increased by 6 points Q/Q
 - FC ONLINE¹: Revenue increased Y/Y, but October branding campaign did not deliver the expected level of sales.
 - Wars of Prasia: Down Y/Y due to a challenging comparison with Q4 2023 when the momentum following the launch remained strong.
- Mobile revenues down 34% Y/Y and 20% Q/Q
 - Y/Y, revenue decrease primarily in Wars of Prasia, The Kingdom of the Wind: Yeon, FC ONLINE M³, HIT2
 - Q/Q, revenue decrease primarily due to Blue Archive, FC ONLINE M³, and The Kingdom of the Wind: Yeon



Official title is EA SPORTS FC[∞] ONLINE (PC). Net Promoter Score assesses player satisfaction. Official title is EA SPORTS FC[∞] ONLINE M (mobile).

4 Constant currency is a non-GAAP measure used to show performance unaffected by fluctuations in foreign currency exchange rates. Constant-currency basis amounts are calculated using the average foreign currency exchange rates for the comparable period in the prior year and applied to the current period. As an example, we calculate royalty revenues from China Dungeon&Fighter by applying the same CNY/USD, USD/KRW and KRW/JPY exchange rates from last year's same fiscal quarter.

Revenue Ranking by Region⁵



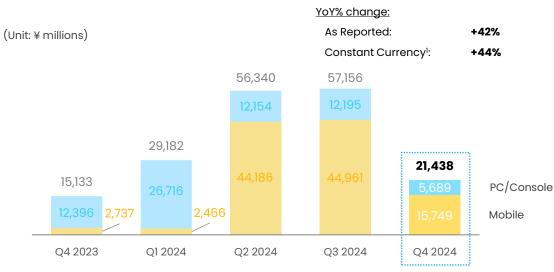
5 Based on regions where the revenue originates; not a representation of revenues according to Nexon entities.

6 The letters, graphics, symbols, logos and other marks, and illustrations, characters and other works, which are shown in this material are trademarks, registered trademarks, copyrighted works or other legally protected materials owned by respective right holders. © 2025 NEXON Co., Ltd. All Rights Reserved. 12

Q4 2024 China – Highlights

Below Outlook Primarily Due to Dungeon&Fighter (PC) and Dungeon&Fighter Mobile

- Dungeon&Fighter Mobile:
 - Slightly below outlook
 - Active players stabilized following the Level Cap increase in late November
- Dungeon&Fighter (PC):
 - Below outlook as an IP collaboration and packaged-item sales in December did not meet our expectations
 - Y/Y MAUs, paying users, and ARPPU decreased
 - Q/Q MAUs, paying users, and ARPPU decreased due to typical seasonality



Revenue Ranking by Region²



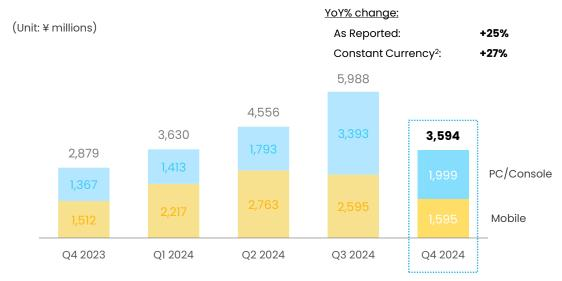
1 Constant currency is a non-GAAP measure used to show performance unaffected by fluctuations in foreign currency exchange rates. Constant-currency basis amounts are calculated using the average foreign currency exchange rates for the comparable period in the prior year and applied to the current period. As an example, we calculate royalty revenues from China Dungeon&Fighter by applying the same CNY/USD, USD/KRW and KRW/JPY exchange rates from last year's same fiscal quarter.

- 2 Based on regions where the revenue originates; not a representation of revenues according to Nexon entities.
- 3 Official title of MapleStory M in China.
- 4 The letters, graphics, symbols, logos and other marks, and illustrations, characters and other works, which are shown in this material are trademarks, registered trademarks, copyrighted works or other legally protected materials owned by respective right holders.


Q4 2024 Japan – Highlights

Slightly Below Outlook Due to The First Descendant

- Revenues increased Y/Y driven by contributions from HIT: The World¹ and The First Descendent
- MapleStory:
 - Grew 9% Y/Y; delivered record-breaking Q4 revenue
 - Hyperlocalization contributed to a strong Y/Y increase in MAU



Revenue Ranking by Region³



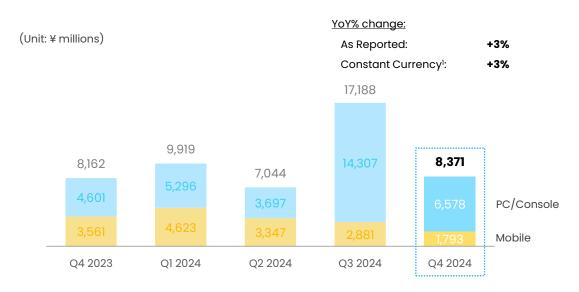
1 Official title for HIT2 serviced in Japan.

- 2 Constant currency is a non-GAAP measure used to show performance unaffected by fluctuations in foreign currency exchange rates. Constant-currency basis amounts are calculated using the average foreign currency exchange rates for the comparable period in the prior year and applied to the current period. As an example, we calculate royalty revenues from China Dungeon&Fighter by applying the same CNY/USD, USD/KRW and KRW/JPY exchange rates from last year's same fiscal quarter.
- 3 Based on regions where the revenue originates; not a representation of revenues according to Nexon entities.
- 4 The letters, graphics, symbols, logos and other marks, and illustrations, characters and other works, which are shown in this material are trademarks, registered trademarks, copyrighted works or other legally protected materials owned by respective right holders.

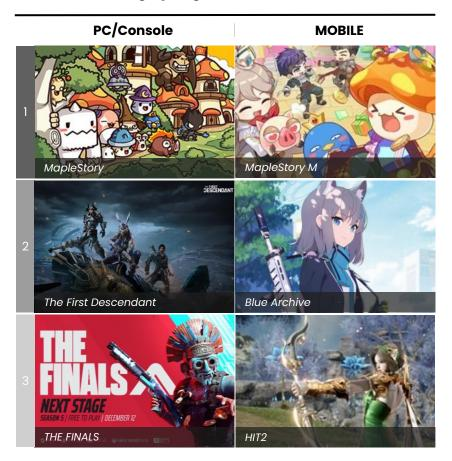
Q4 2024 North America and Europe – Highlights

Below Outlook Due to The First Descendant

- Increased Y/Y. The contribution from The First Descendant was partially offset by a decrease in THE FINALS due to a tough comparison with Q4 2023 when the game was launched
- The First Descendant: Below outlook due to a greater-than-expected decline in traffic attributable to lack of content
- *THE FINALS*: Within the expected range. Retention and player engagement remained stable
- MapleStory:
 - Players responded enthusiastically to two updates released in 2H
 - Grew 10% Y/Y and delivered record-breaking Q4 revenue



Revenue Ranking by Region²



1 Constant currency is a non-GAAP measure used to show performance unaffected by fluctuations in foreign currency exchange rates. Constant-currency basis amounts are calculated using the average foreign currency exchange rates for the comparable period in the prior year and applied to the current period. As an example, we calculate royalty revenues from China Dungeon&Fighter by applying the same CNY/USD, USD/KRW and KRW/JPY exchange rates from last year's same fiscal quarter. 2 Based on regions where the revenue originates; not a representation of revenues according to Nexon entities.

3 The letters, graphics, symbols, logos and other marks, and illustrations, characters and other works, which are shown in this material are trademarks, registered trademarks, copyrighted works or other legally protected materials owned by respective right holders.

Q4 2024 Rest of World ¹ – Highlights


Results as Planned

- Down Y/Y. The contributions from *The First Descendant* and *Wars of Prasia* were more than offset by the revenue decrease in *HIT2* and *THE FINALS*
- MapleStory: Grew 5% Y/Y
- MapleStory M: Exceeded outlook and grew Y/Y





Revenue Ranking by Region³



1 "Rest of World" includes other Asian countries as well as Central and South American countries.

2 Constant currency is a non-GAAP measure used to show performance unaffected by fluctuations in foreign currency exchange rates. Constant-currency basis amounts are calculated using the average foreign currency exchange rates for the comparable period in the prior year and applied to the current period. As an example, we calculate royalty revenues from China Dungeon&Fighter by applying the same CNV/USD, USD/KRW and KRW/JPY exchange rates from last year's same fiscal quarter. 3 Based on regions where the revenue originates; not a representation of revenues according to Nexon entities.

4 The letters, graphics, symbols, logos and other marks, and illustrations, characters and other works, which are shown in this material are trademarks, registered trademarks, copyrighted works or other legally protected materials owned by respective right holders.

FY 2024 Results

FY 2024 Financial Results

Record Revenues Driven by Strong Launch of Dungeon&Fighter Mobile in China and Global Launch of The First Descendant

Revenues

- Dungeon&Fighter franchise grew 53% Y/Y
 - Strong launch of Dungeon&Fighter Mobile in China was offset by a revenue decline in *Dungeon&Fighter* (PC)
- MapleStory franchise declined 17% Y/Y
 - Growth in Global MapleStory, MapleStory M, and MapleStory Worlds was offset by a decline in Korea MapleStory
- FC franchise revenues down Y/Y due to a tough comparison with record-high revenue achieved in 2023
- Benefitting from the global launch of The First Descendant

Operating Income

134.7

2023

As reported:

Constant currency3:

- Decreased Y/Y. Revenue increase was more than offset by HR Costs¹ increase
- HR costs¹ increased Y/Y due to investments in new talent for both new and live games, as well as performance-based bonuses for the successful new launches in 2024
- Recognized an impairment loss of ¥13.4 billion in 2024 while it was ¥3.0 billion in 2023

Net Income²

• Increased Y/Y primarily due to

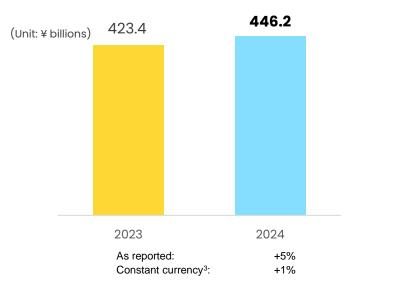
70.6

2023

As reported:

Constant currency³:

- Increased FX gain; recording a gain of ¥30.9 billion in 2024 vs. ¥10.4 billion in 2023
- Recorded an impairment loss of ¥44.4 billion on the AGBO investment in 2023, which was not repeated in 2024



3 Constant currency is a non-GAAP measure used to show performance unaffected by fluctuations in foreign currency exchange rates. Constant currency basis amounts are calculated using the average foreign currency exchange rates for the comparable period in the prior year and applied to the current period. As an example, we calculate royalty revenues from China Dungeon&Fighter by applying the same CNY/USD, USD/KRW and KRW/JPY exchange rates from last year's same fiscal quarter.

124.2

2024

-8%

-12%

134.8

2024

+91%

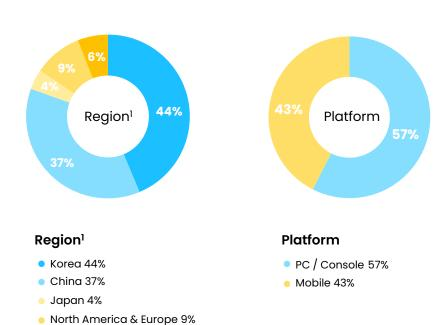
+84%

1 HR costs includes HR cost (COGS), HR cost (SG&A) and R&D (SG&A).

2 Net income refers to net income attributable to owners of the parent.

FY 2024 Financial Results

(Unit: ¥ mllions)		2024		YoY % Change			
	2023	As-Reported	Constant Currency ⁴	As-Reported	Constant Currency⁴		
Revenue by Region ¹							
Korea	¥255,330	¥195,022	¥187,959	(24%)	(26%)		
China	100,488	164,116	157,411	63%	57%		
Japan	11,933	17,768	17,412	49%	46%		
North America and Europe	27,704	42,522	40,768	53%	47%		
Rest of World ²	27,901	26,783	25,754	(4%)	(8%)		
Nexon Total	423,356	446,211	429,304	5%	1%		
Revenue by Platform							
PC/Console	304,178	256,524	246,316	(16%)	(19%)		
Mobile	119,178	189,687	182,988	59%	54%		
Nexon Total	423,356	446,211	429,304	5%	1%		
Operating income	134,745	124,176	118,454	(8%)	(12%)		
Net income ³	70,609	134,848	129,714	91%	84%		
Earnings per share	82.89	161.79					



FY2024 Revenue Breakdown

1 Based on regions where the revenue originates; not a representation of revenues according to Nexon entities.

2 "Rest of World" includes other Asian countries as well as Central and South American countries.

3 Net income refers to net income attributable to owners of the parent.

4 Constant currency is a non-GAAP measure used to show performance unaffected by fluctuations in foreign currency exchange rates. Constant-currency basis amounts are calculated using the average foreign currency exchange rates for the comparable period in the prior year and applied to the current period. As an example, we calculate royalty revenues from China Dungeon&Fighter by applying the same CNY/USD, USD/KRW and KRW/JPY exchange rates from last year's same fiscal quarter.

• Rest of World² 6%

Q12025 Outlook

Q1 2025 Financial Outlook

Expect a Y/Y Revenue Increase Primarily Driven by China Dungeon&Fighter Mobile and Growth in Korea MapleStory

Revenues

- Constant currency¹ up 2% to 14%
- Three largest franchises in aggregate are expected to grow 13% to 25% Y/Y, driven by Dungeon&Fighter Mobile, The First Berserker. Khazan and growth in Korea MapleStory

Operating Income

- Expect a Y/Y increase driven by revenue increase
- Expect increased HR costs and marketing expenses

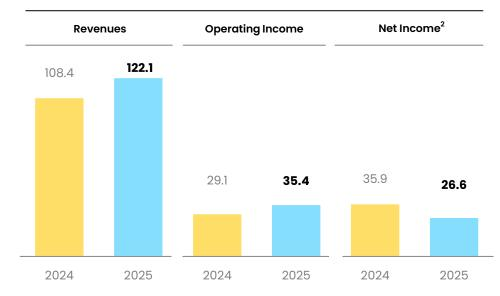
(Unit: ¥ billions)

Net Income²

- Expect a Y/Y decrease
- In Ql 2024, we recorded a ¥10.7 billion FX gain primarily on U.S. dollar-denominated cash deposits

(Unit: ¥ millions, except per share data)	Q1 2024	Q1 2025 Outlook			Q12024 Q12025 Outlook Y		Y	/oY %		
Revenues	¥108,418	¥109,883	~	¥122,107	1%	~	13%			
PC/Console	79,297	73,345	~	80,706	(8%)	~	2%			
Mobile	29,121	36,538	~	41,401	25%	~	42%			
Operating income	29,146	29,634	~	35,400	2%	~	21%			
Net income ²	35,918	21,978	~	26,577	(39%)	~	(26%)			
Earnings per share	42.77	26.78	~	32.38						
FX Rate Assumptions										
100 KRW/JPY	11.19	10.81		10.81	(3%)					
CNY/JPY	20.79	21.64		21.64	4%					
USD/JPY	148.61	156.54		156.54	5%					
Forex sensitivity ³ : Every one Japanese ye move against the U.S. dollar would have following impact on our financials for QI	the		Reve Oper	nues ating Income			ion yen ion yen			





1 Constant currency is a non-GAAP measure used to show performance unaffected by fluctuations in foreign currency exchange rates. Constant-currency basis amounts are calculated using the average foreign currency exchange rates for the comparable period in the prior year and applied to the current period. As an example, we calculate royalty revenues from China Dungeon&Fighter by applying the same CNY/USD, USD/KRW and KRW/JPY exchange rates from last year's same fiscal quarter. 2 Net income refers to net income attributable to owners of the parent.

3 In most situations, the exchange rates of both the South Korean Won and the Chinese Yuan are linked to the U.S. Dollar. For simplicity, forex sensitivity is calculated based on the assumption that Korean Won and Chinese Yuan move similarly against Japanese Yen when there is an exchange rate movement in U.S. Dollar and Japanese Yen.

Q1 2025 Korea / China Outlook

Korea

(Unit: ¥ millions)

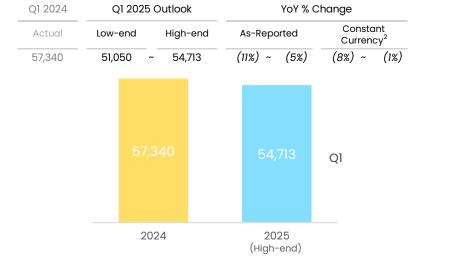
Expect revenues to decrease Y/Y due to FC ONLINE¹, Wars of Prasia and other mobile games despite a growth in *MapleStory*

- PC/Console: Expect to increase Y/Y
 - Expect FC ONLINE¹ to decrease Y/Y while the game overall is in good shape
 - Expect *MapleStory* to increase Y/Y driven by strong momentum following the large Winter update in December
- Mobile: Expect to decrease Y/Y
 - Expect Wars of Prasia and other mobile games to decline while MapleStory M to grow Y/Y
 - Scheduled to launch MABINOGI MOBILE on March 27

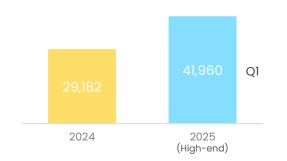
China

Expect revenues to grow by a double-digit percentage driven by Dungeon&Fighter Mobile despite a decline in Dungeon&Fighter (PC)

- Dungeon&Fighter Mobile
 - Expect sequential revenue increase driven by typical seasonality
 - The New Year update (1/13) has been slow to attract users; as a result, we expect a lower-than-anticipated Q1 revenue
- Dungeon&Fighter (PC)
 - Expect a revenue decline Y/Y
 - The New Year update (1/16) started slow but more recently showed improvement including greater balance to the in-game economy and DAUs returning close to the levels seen last year
 - Further recovery will follow with the steady supply of new content planned in 2025



Q1 2024	Q1 2025	Outlook	YoY % Change			
Actual	Low-end	High-end	As-Reported	Constant Currency ²		
29,182	36,659	~ 41,960	26% ~ 44%	22% ~ 39%		



2 Constant currency is a non-GAP measure used to show performance unaffected by fluctuations in foreign currency exchange rates. Constant-currency basis amounts are calculated using the average foreign currency exchange rates for the comparable period in the prior year and applied to the current period. As an example, we calculate royalty revenues from China Dungeon&Fighter by applying the same CNY/USD, USD/KRW and KRW/JPY exchange rates form last year's same fiscal quarter.

Q1 2025 Japan / North America and Europe / Rest of World¹ Outlook

Japan

Expect revenues to increase Y/Y

• Expect to benefit from HIT: The World², The First Berserker:Khazan, and The First Descendant

North America and Europe

Expect revenues to increase Y/Y

- Expect to benefit from The First Berserker. Khazan and The First Descendant
- Expect a Y/Y decrease in *THE FINALS* which was strong following the launch in December 2023

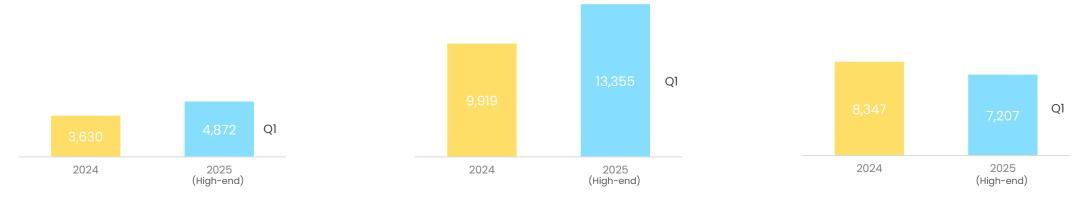
Rest of World¹

Expect revenues to decrease Y/Y

- Expect to benefit from *The First Descendant* and *The First Berserker. Khazan*
- Expect a Y/Y increase in *MapleStory M*
- Expect Y/Y decreases in *MapleStory, Blue Archive, HIT2,* and *THE FINALS*

(Unit: ¥ millions)

Q1 2024	Q1 2025	Outlook	YoY % C	Change	Q1 2024	Q1 2025	Outlook	YoY % Cł	nange	Q1 2024	Q1 2025	Outlook	YoY % (Change
 Actual	Low-end	High-end	As-Reported	Constant Currency ³	Actual	Low-end	High-end	As-Reported	Constant Currency ³	Actual	Low-end	High-end	As-Reported	Constant Currency ³
 3,630	4,238	~ 4,872	17% ~ 34%	19% ~ 37%	9,919	11,410	~ 13,355	15% ~ 35%	16% ~ 36%	8,347	6,526	- 7,207	(22%) ~ (14%)	(20%) ~ (11%)



1 Rest of World" includes other Asian countries as well as Central and South American countries.

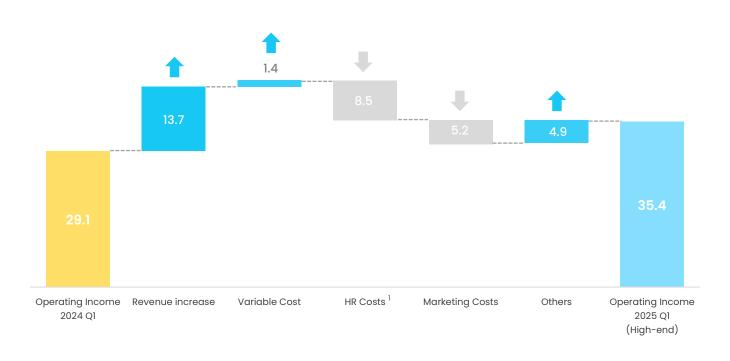
3 Constant currency is a non-GAAP measure used to show performance unaffected by fluctuations in foreign currency exchange rates. Constant-currency basis amounts are calculated using the average foreign currency exchange rates for the comparable period in the prior year and applied to the current period. As an example, we calculate royalty revenues from China Dungeon&Fighter by applying the same CNY/USD, USD/KRW and KRW/JPY exchange rates from last year's same fiscal quarter.

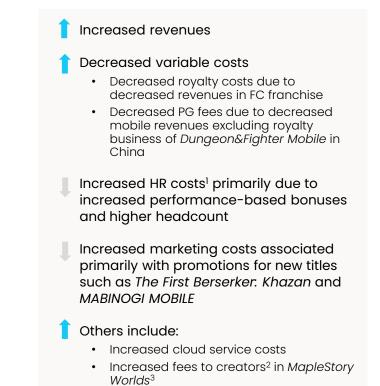
2 Official title for HIT2 serviced in Japan

Q1 2025 Operating Income & Cost Outlook

(Unit: ¥ billions)

Y/Y Operating Income Comparison (High-end)





• Decreased impairment loss of ¥6.2 billion recorded in QI 2024

1 HR costs includes HR cost (COGS), HR cost (SG&A) and R&D (SG&A).

3 MapleStory Worlds is a content creation platform in which users can use MapleStory assets to create their own game and share it with other players

2 In MapleStory Worlds, if a player spends in the content, Nexon receives the payment and pays a specific ratio of that payment to the content provider as a creator fee.).



the first berserker KHAZAN

The First Berserker: Khazan

· Launch Schedule	March 28, 2025
· Region	Korea, Japan, Global
·IP	Dungeon&Fighter
· Genre	Hardcore Action RPG
· Business Model	Developer/Publisher

Console

MABINOGI MOBILE

32,

MABINOGI MOBILE

· Launch Schedule	March 27, 2025
· Region	Korea
·IP	Mabinogi
·Genre	MMORPG
· Business Model	Developer/Publisher

1

Mobile

1 Include all the regions other than Korea, China and Japan

2 The letters, graphics, symbols, logos and other marks, and illustrations, characters and other works, which are shown in this material are trademarks, registered trademarks, copyrighted works or other legally protected materials owned by respective right holders

3 Chart is illustrative excerpt of pipeline.



ARC Raiders

aunch Schedule	2025
Region	Korea, Japan, Global ¹
P	New
Genre	PvPvE Extraction Shooter
Business Model	Developer/Publisher

1 MapleStory N is a PC based MMORPG that combines blockchain technology with MapleStory IP.

2 Tentative title.

3 Include all the regions other than Korea, China and Japan

MapleStory 🔒

MapleStory N¹

9-9

Console

0.0

· Launch Schedule	TBD
· Region	TBD
·IP	MapleStory
· Genre	MMORPG
· Business Model	Developer/Publisher

4 The letters, graphics, symbols, logos and other marks, and illustrations, characters and other works, which are shown in this material are trademarks, registered trademarks, copyrighted works or other legally protected materials owned by respective right holders

5 Chart is illustrative excerpt of pipeline.

·····

Mobile

Project OVERKILL²

TBD
TBD
Dungeon&Fighter
3D Action RPG
Developer/Publishe



NAKWON: LAST PARADISE

Launch Schedule	TBD	
Region	Korea, Global ¹	
·IP	New	
Genre	Extraction Survival	
Business Model	Developer/Publisher	



Dungeon&Fighter: ARAD

aunch Schedule	TBD
Region	Korea, Global ¹
P	Dungeon&Fighter
Senre	Open world action RPG
Business Model	Developer/Publisher

Console

Vindictus: Defying Fate

Launch Schedule	TBD
Region	Korea, Global ¹
· IP	Vindictus (Mabinogi: Heroes)
Genre	Action RPG
Business Model	Developer/Publisher

1 Include all the regions other than Korea, China and Japan

2 The letters, graphics, symbols, logos and other marks, and illustrations, characters and other works, which are shown in this material are trademarks, registered trademarks, copyrighted works or other legally protected materials owned by respective right holders

Mobile

Console

3 Chart is illustrative excerpt of pipeline.



Project DX

· Launch Schedule	TBD
Region	Korea, Global ¹
·IP	Durango
·Genre	MMORPG
· Business Model	Developer/Publish



Console

C Mobile

The Kingdom of the Winds 2

· Launch Schedule	TBD
· Region	TBD
۰IP	The Kingdom of the Winds
· Genre	MMORPG
· Business Model	Developer/Publisher



Project RX

Launch Schedule	TBD
Region	TBD
IP	New
Genre	TBD
Business Model	Developer/Publisher

254 25 10

2 The letters, graphics, symbols, logos and other marks, and illustrations, characters and other works, which are shown in this material are trademarks, registered trademarks, copyrighted works or other legally protected materials owned by respective right holders

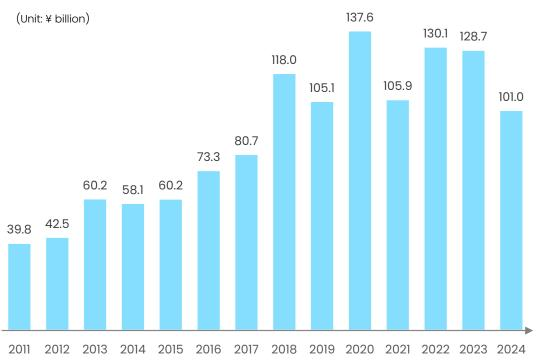
3 Chart is illustrative excerpt of pipeline.

Shareholder Return

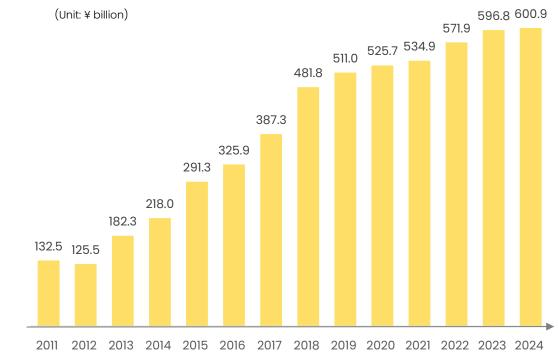
Cash Flow

Generated Over ¥100 Billion Operating Cash for Seventh Consecutive Year; Exceeding ¥600 Billion Cash Balance¹ in 2024

Operating Cash Flow



Cash Balance¹



Shareholder Return

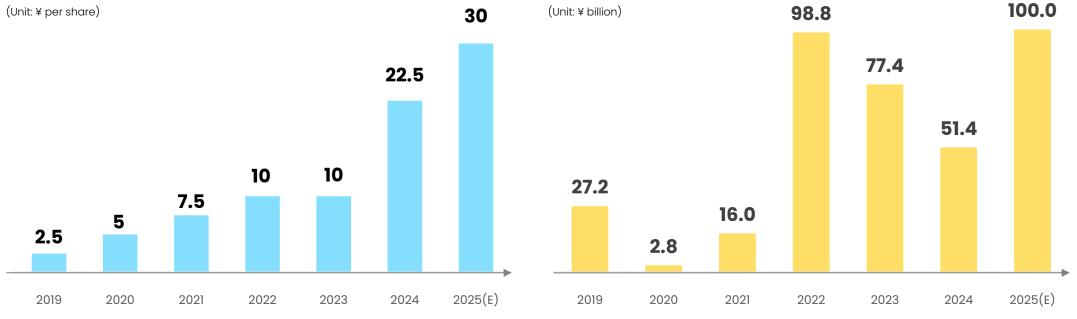
Approved a Share Buyback Policy of ¥100 Billion Over One Year While Maintaining Same Amount of Dividend

Dividend

- Maintain the semi-annual dividend forecast of ¥15 per share
- This represents a per-share dividend forecast of ¥30 annually in 2025

Buy-Back

- Executed ¥50 billion share repurchase to date under the three-year
 ¥100 billion share buyback policy that we announced a year ago
- The Board of Directors approved a revision on the original policy and renewed it to conduct ¥100 billion over one year¹ including the immediate execution of ¥50 billion share repurchase in the market from February 14, 2025 to June 30, 2025



Appendix

Financials

Summary of Results and Key Operational Metrics

(Unit: ¥ millions, except per share data)

	Q1 2023	Q2 2023	Q3 2023	Q4 2023	Q1 2024	Q2 2024	Q3 2024	Q4 2024	ΥοΥ%
(By Region)									
Korea	¥64,942	¥62,071	¥75,855	¥52,462	¥57,340	¥48,870	¥47,308	¥41,504	(21%)
China	43,080	18,231	24,044	15,133	29,182	56,340	57,156	21,438	42%
Japan	3,609	2,313	3,132	2,879	3,630	4,556	5,988	3,594	25%
North America and Europe	5,156	5,461	8,925	8,162	9,919	7,044	17,188	8,371	3%
Rest of World ¹	7,300	6,360	8,300	5,941	8,347	5,664	7,953	4,819	(19%)
(By Platform)									
PC/Console	93,070	65,340	85,964	59,804	79,297	56,881	70,793	49,553	(17%)
Mobile	31,017	29,096	34,292	24,773	29,121	65,593	64,800	30,173	22%
Revenue	124,087	94,436	120,256	84,577	108,418	122,474	135,593	79,726	(6%)
Operating income (loss)	56,275	27,614	46,310	4,546	29,146	45,224	51,535	(1,729)	na
Net income (loss) ²	52,791	24,538	35,167	(41,887)	35,918	39,878	27,023	32,029	na
Earnings (loss) per share	61.63	28.80	41.28	(49.47)	42.77	47.66	32.55	38.71	na
FX rate									
100 KRW/JPY	10.41	10.46	11.02	11.22	11.19	11.38	11.03	10.93	(3%)
CNY/JPY	19.34	19.56	19.97	20.59	20.79	21.78	20.89	21.24	3%
USD/JPY	132.34	137.37	144.62	147.89	148.61	155.88	149.38	152.44	3%
PC and Console KPI									
MAU (millions)	15.5	14.3	14.1	17.4	18.3	14.1	17.6	13.3	(24%)
PU (millions)	3.5	3.2	3.3	3.2	3.1	2.6	2.9	1.9	(41%)
Pay Rate	22.5%	22.5%	23.7%	18.2%	17.0%	18.5%	16.2%	14.2%	
ARPPU (as-reported)	15,074	9,553	11,230	8,104	12,545	9,279	11,939	9,942	23%

1 "Rest of World" includes other Asian countries as well as Central and South American countries.

2 Net income (loss) refers to net income (loss) attributable to owners of the parent.

COGS and SG&A¹

(Unit: ¥ millions)

	FY2023				FY2024			
	Q1	Q2	Q3	Q4	Q1	Q2	Q3	Q4
Total Cost of Revenue ¹	¥34,233	¥32,804	¥35,908	¥34,993	¥40,557	¥44,187	¥46,124	¥33,970
Royalty ²	14,529	11,206	11,378	8,768	11,862	10,304	10,617	7,989
HR cost (COGS) ³	13,861	14,857	17,681	19,504	19,131	25,739	27,592	17,370
Other (COGS) ⁴	5,843	6,741	6,849	6,721	9,564	8,144	7,915	8,611
Total SG&A ¹	32,883	34,283	37,720	42,854	32,723	32,422	36,384	40,647
HR cost	5,690	7,274	7,690	8,765	7,454	8,234	7,559	12,174
PG fee ⁵	10,448	9,828	11,625	9,084	9,476	7,762	9,799	6,108
R&D	5,944	5,666	6,093	6,916	5,411	6,239	6,401	6,893
Marketing/advertising expenses	6,709	7,219	7,669	11,380	5,430	4,816	7,722	10,745
Depreciation and amortization	795	907	910	1,696	1,012	1,338	1,094	1,094
Other	3,297	3,389	3,733	5,013	3,940	4,033	3,809	3,633
Other Income ⁶	344	583	293	513	199	295	148	397
Other Expense ⁷	1,040	318	611	2,697	6,191	936	1,698	7,235
Includes: impairment loss	1,026	287	353	1,374	6,161	214	68	6,989

1 Breakdown of COGS and SG&A are unaudited.

2 Royalty includes royalties paid to third-party developers in order for us to obtain the right to publish their games.

3 HR cost (COGS) includes salaries, bonuses and benefits for our live game developers, who support post launch servicing, updating and support for our games. 4 Other (COGS) primarily consists of depreciation and amortization of assets related to existing games, connection fees (mainly comprised of co-location and datacenter fees, internet bandwidth and access fees), and the costs of purchasing and maintaining our servers and computer equipment. 5 PG fee in SG&A includes commissions made to external payment gateway companies when users purchase ingame items in PC Online games that we service. It also includes mobile carrier-related commissions we pay regarding our Japanese mobile browser games, commissions we pay to Apple/Google regarding our mobile native games globally, commissions we pay to Steam regarding our PC online games globally and platform commission fees related to mobile browser games. 6 Other Income includes other non-operating income, reversal of deferred revenue and gain on sale of properties.

7 Other Expense includes other non-operating expenses, loss on sale/disposal of properties, loss on impairment of tangible fixed assets, and loss on impairment of intangible assets and loss on other non-current assets. It also includes impairment loss of game IPs and goodwill.

P&L Below Operating Income

(Unit: ¥ millions)

	FY2023				FY2024			
	Q1	Q2	Q3	Q4	Q1	Q2	Q3	Q4
Operating Income (Loss)	¥56,275	¥27,614	¥46,310	¥4,546	¥29,146	¥45,224	¥51,535	(¥1,729)
Finance Income ¹	14,075	16,763	13,204	7,108	25,680	19,325	8,753	45,581
Finance Costs ²	422	322	6,294	11,246	518	608	20,323	1,592
(Loss) / reversal of loss on revaluation ³	2,719	463	(822)	3,893	692	-	_	_
Equity profit / (loss) of affiliates, equity method companies	(744)	(1,691)	461	(1,536)	(761)	(2,507)	(1,058)	(853)
Impairment loss of investments accounted for using equity method	_	-	-	(44,425)	_	_	-	-
Income / (loss) before Income Tax	71,903	42,827	52,859	(41,660)	54,239	61,434	38,907	41,407
Tax expense	18,637	18,372	17,374	462	18,288	22,046	10,211	9,226
Non-controlling interests	475	(83)	318	(235)	33	(490)	1,673	152
Net income / (loss) ⁴	52,791	24,538	35,167	(41,887)	35,918	39,878	27,023	32,029

Т

 Finance Income includes interest income primarily on cash deposits. 2023 Ql, Q2, Q3, and 2024 Ql, Q2, Q4 Finance Income includes FX conversion gains related to foreign currency deposits and accounts receivable. 3 (Loss) / reversal of loss on revaluation refers to (loss) / reversal of loss on revaluation of cryptocurrency.

4 Net income / (loss) refers to net income / (loss) attributable to owners of the parent.

2 2023 Q4 and 2024 Q3 Finance Costs are primarily caused by FX conversion loss related to foreign currency deposits and accounts receivable.

Cash Flow Statement

(Unit: ¥ millions)

	12 months ended December 31, 2023	12 months ended December 31, 2024
Cash flows from operating activities	¥128,712	¥100,968
Cash flows from investing activities	(188,367)	7,445
Cash flows from financing activities	(78,554)	(64,777)
Net increase / (decrease) in cash and cash equivalents	(138,209)	43,636
Cash and cash equivalents at beginning of fiscal year	409,368	280,515
Effect of exchange rate change on cash and cash equivalents	9,356	7,780
Cash and cash equivalents at end of fiscal year	280,515	331,931

Balance Sheet

(Unit: ¥ millions)	December 31, 2023	December 31, 2024
Asset		
Current Assets		
Cash and cash equivalents	¥280,515	¥331,931
Other deposits	316,243	268,934
Other current assets	92,748	151,408
Total current assets	689,506	752,273
Noncurrent assets		
Tangible assets	28,854	28,365
Goodwill	43,924	44,567
Intangible assets	17,847	34,815
Investments accounted for using equity method	58,120	63,669
Other non-current financial assets	179,199	268,310
Others	80,653	64,772
Total noncurrent assets	408,597	504,498
Total assets	1,098,103	1,256,771

	December 31, 2023	December 31, 2024
Liability		
Current liabilities		
Current tax liabilities	17,932	19,103
Current borrowings	-	-
Others	71,442	88,559
Total current liabilities	89,374	107,662
Noncurrent liabilities		
Non-current borrowings	-	-
Others	102,154	118,584
Total noncurrent liabilities	102,154	118,584
Total liabilities	191,528	226,246
Shareholders' equity		
Capital stock	47,510	50,797
Capital surplus	26,719	30,079
Treasury shares	(45,046)	(49,158)
Other equity interest	159,857	207,098
Retained earnings	707,227	780,197
Non-controlling interests	10,308	11,512
Total equity	906,575	1,030,525
Total liabilities and total equity	1,098,103	1,256,771

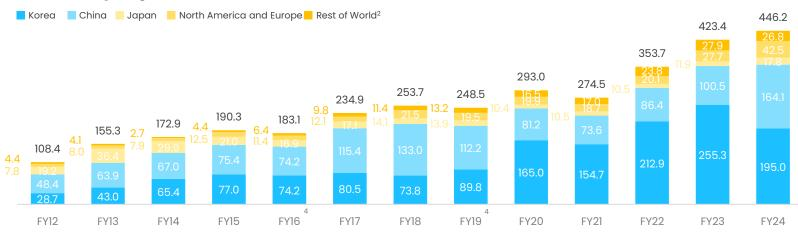
Number of Employees by Reporting Segment

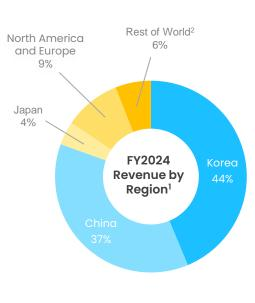
	March 31 2023	June 30 2023	September 30 2023	December 31 2023	March 31 2024	June 30 2024	September 30 2024	December 31 2024
Japan	270	268	264	266	258	251	243	238
Korea	6,216	6,397	6,570	6,675	7,124	7,117	7,296	7,965
China	191	192	190	190	190	192	192	186
North America	435	44]	446	440	311	236	196	186
Others	576	624	646	660	683	679	737	757
Total	7,688	7,922	8,116	8,231	8,566	8,475	8,664	9,332
Number of Temporary Workers	556	523	535	497	644	639	594	78

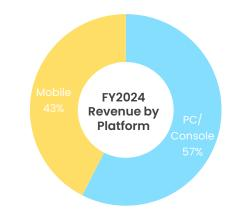
Historical Financials

(Unit: ¥ billions)

Revenue by Region¹







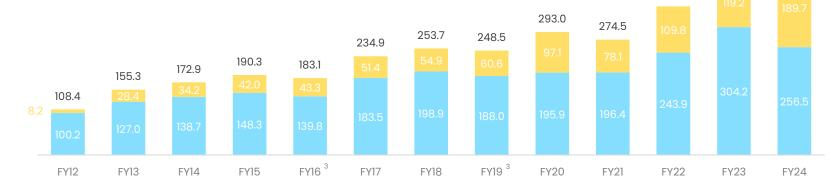
446.2

423.4

353.7

Revenue by Platform

PC³ Mobile



1 Based on regions where the revenue originates; not a representation of revenues according to Nexon entities.

3 FY16 and FY19 grew Y/Y on a constant currency basis.

2 "Rest of World" includes other Asian countries as well as Central and South American countries.

NEXON IP



Dungeon&Fighter Franchise LTD Overview

Console

- Launched 2005
- Over 850 million registered users worldwide across all platforms
- Combined life-to-date gross revenue of all platforms over \$22
 billion USD
- Gross revenue is more than double the life-to-date box office of Star Wars, the Harry Potter series and the entire Avengers series¹
- Constantly evolving for 19 years with new characters, levels and maps, skills and communities
- Sustained top ranking on iOS in China following the mobile launch on May 21, 2024. Mobile version was awarded Game of the Year by the Korean Association of Game Industry in 2022
- Easy-to-learn, hard-to-master accessibility, action-packed gameplay and iconic, pixelated art make Dungeon&Fighter one of the world's most popular and enduring game franchises
- 1 Life-to-date global box office revenues as of February 12th, 2025 sourced from BoxOfficeMojo.com
- 2 The letters, graphics, symbols, logos and other marks, and illustrations, characters and other we swhich shown in this material are trademarks, registered trademarks, copyrighted works or other leave protecte materials owned by respective right holders



MapleStory Franchise

• Launched 2003

Mobile


- Over 250 million registered users worldwide across PC and mobile. In Korea, player registration equates to 45% of the population
- Combined PC and mobile life-to-date gross revenue over \$5 billion USD
- Combined PC and mobile revenue exceeds global box office of the movie franchise Frozen – one of Disney's biggest1
- An easy-to-learn, hard-to-master MMORPG with cross-cultural appeal that has been growing players and revenue over 21 years. Players love personalizing their characters

1 Life-to-date global box office revenues as of February 12th, 2025sourced from BoxOfficeMojo.com



KartRider Franchise

LTD Overview



- Launched 2004
- Registered users over 380 million worldwide across all platforms
- Over half of all Korean population; over 45% of Taiwanese population has played the game
- Combined life-to-date gross revenue of all platforms over \$1.0
 billion
- A fast-paced online casual racing game with easy-to-learn, hard-to-master UI, and a universe of compelling characters which can be stylized to the player's taste
- KartRider: Drift started its service in Q1 2023



Sudden Attack

LTD Overview

- FC
- Launched 2005
- Registered users over 23 million
- Life-to-date gross revenue over \$0.8 billion
- Highly accessible online first-person shooter with fast, visceral action

1 The letters, graphics, symbols, logos and other marks, and illustrations, characters and other works, which are shown in this material are trademarks, registered trademarks, copyrighted works or other legally protected materials owned by respective right holders

S.A



The Kingdom of the Winds Franchise LTD Overview

- PC Mobile
- Launched 1996
- Registered users over 26 million across PC and mobile
- Combined PC and mobile life-to-date gross revenue over \$0.6
 billion
- World's longest-running graphic MMORPG. Over 28-year service
 period
- Mobile version launched on July 15, 2020.
- A popular and enduring MMORPG based on historical comic about the Goguryeo Dynasty



Mabinogi Franchise LTD Overview

- Launched 2004
- Registered users over 33 million worldwide
- Life-to-date gross revenue over \$0.7 billion
- MMORPG with life-oriented content and contemporary music, fashion, and cooking. Highly differentiated from existing battle-focused games that saturate the market
- Scheduled to launch MABINOGI MOBILE in Korea on March 27



- Launched in 2023
- Number of downloads over 20 million worldwide
- First-Person Shooter features team-based, shooting action that pushes environmental dynamism, destruction, and player freedom to their limits
- In 2024, Nexon and Embark Studios announced agreements with our China publishing partner, Tencent, to develop new experiences specifically customized to appeal to millions of players in China



Disclaimer

This presentation is prepared to offer reference information about NEXON group to the investors and is intended to generally provide investors and analysts with financial and operational information about Nexon, but not to solicit or recommend any sale or purchase of stock or other securities of Nexon. NEXON Co., Ltd. ("Nexon") has not verified and would assume no responsibility for the accuracy, appropriation, or completeness thereof. This presentation does not contain all relevant information relating to Nexon or the sale of its shares, including, without limitation, the information that would be stated under the captions "Risk Factors", "Management's Discussion and Analysis of Financial Condition and Results of Operations" and "Business" in an annual report. Any investment decision with respect to any shares of Nexon should be made solely upon the basis of the information contained in the disclosure documents and is qualified in its entirety by reference to the detailed information appearing in the disclosure documents.

This presentation includes non-GAAP and non-IFRS financial measures, including but not limited to key performance indicators, as well as ratios calculated on the basis thereof. These non-GAAP and non-IFRS financial measures should not be considered in isolation or as a substitute for the most directly comparable financial measures included in our consolidated financial statements and presented in accordance with IFRS.

This presentation includes forward-looking statements. In some cases, you can identify forward-looking statements by terms such as "anticipate", "assume", "believe", "estimate", "expect", "forecast", "may", "plan", "potential", "predict", "seek", "should", or "will", or by other similar terminology. These statements discuss expectations, identify strategies, contain projections of Nexon's financial condition or results of operations or state other forward-looking information. The forward-looking statements in this presentation are subject to various risks, uncertainties and assumptions about Nexon's business and results of operations. The expectations expressed in these forward-looking statements may not be achieved, and actual results could differ materially from and be worse than expectations. Potential risks and uncertainties that could cause actual results to differ materially from expectations include, without limitation:

- Continued growth and popularity of Nexon's key titles;
- Nexon's ability to maintain favorable relationships with key licensing partners;
- Nexon's continued ability to offer games in China, through local partners or otherwise;
- Nexon's ability to compete effectively in the online games industry;
- Nexon's ability to address hacking, viruses, security breaches and other technical challenges;
- Fluctuations in currency exchange rates;
- Nexon's ability to maintain and further develop its brand name;
- Effective acquisition of new companies, businesses, technologies and games from third parties and the possibility of recognizing impairment losses;
- Continued growth of the online games market, including the underlying infrastructure, and free-to-play/item-based revenue generation model;
- Nexon's ability to adapt to new technologies;
- Nexon's ability to enter into licensing arrangements for third-party titles on terms favorable to it;
- Effective defense of Nexon's intellectual property; and
- Legislative, regulatory, accounting and taxation changes in the countries in which Nexon operates.

Nexon does not intend, and disclaims any duty, to update or revise any forward-looking statements contained in this presentation to reflect new information, future events or otherwise. We caution you not to place undue reliance on the forward-looking statements contained in this presentation.

Q1 2025 Earnings Release Schedule

Q1 2025 financial results are scheduled for release on

Tuesday, May 13th, 2025.

Nexon management is scheduled to host an online earnings presentation for investors, analysts and the media on the same day.

Details of the online earnings presentation will be available on our IR website about a month prior to the release.

